

RAIN HEAD





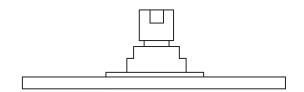
KEEP THIS INSTRUCTION BOOKLET FOR FUTURE REFERENCE

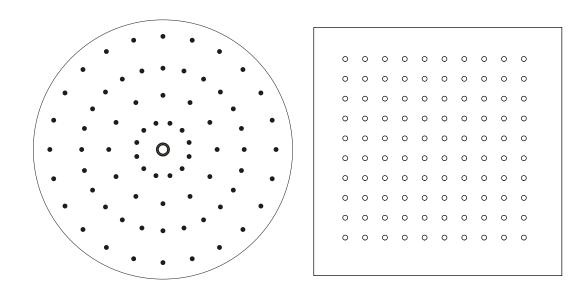
Important: Santec reserves the right to request additional documents before servicing warranty requests.

SANTEC has the right to make necessary design changes where applicable.

*Illustration may not depict actual products

INSTALLATION INSTRUCTIONS

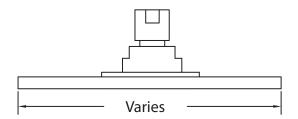




For proper functioning of the rain head please note the following:

3/4" shower valve is required (reduce to ½" at the shower arm)

DIMENSIONS



INSTALLATION OPTIONS

